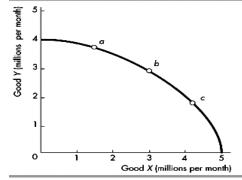
# 國立嘉義大學九十六學年度 管理研究所碩士班招生考試(甲組)試題

## 科目:經濟學

、單選題:(25題,每題2分,共50分)



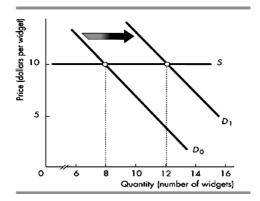
1)Refer to the production possibilities frontier in the figure above. More of good X must be given up per unit of good Y gained when moving from point b to point a than when moving from point c to point b. This fact (A)indicates that good Y is more capital intensive than good X.

(B)indicates that good X is more capital intensive than good Y.

(C)illustrates decreasing opportunity cost. (D)illustrates increasing opportunity cost.

2)Wages for workers producing Walkmans and similar products will rise next year. Walkman Watch asks you to predict the effect of this change in next year's market for Walkmans. You predict that the major effect will be that the

(A) supply curve for a Walkman will shift leftward. (B) demand curve for a Walkman will shift rightward. (C)supply curve for a Walkman will shift rightward. (D)demand curve for a Walkman will shift leftward.



3)The increase in the demand for widgets, shown in the figure above, is caused by an increase in the price of McBoover devices from \$9 to \$11. Therefore, the cross-price elasticity for these two products is (A)-0.5 (B)0.5(C)-2.0 (D)2.0

4)When 2,000 hamburgers per day are produced, the marginal benefit is \$1.50 and the marginal cost is \$1.00. And when 7,500 hamburgers per day are produced, marginal benefit is \$1.00 and marginal cost is \$1.50. The efficient production quantity of hamburgers is \_\_\_\_\_ a day. (A)between 2,000 and 7,500 (B)7,500 (C)more than 7,500 (D)2,000

5)A rent ceiling below the equilibrium rent will encourage

(A)a larger number of apartments rented. (B)increased search time and black markets. (C)a more efficient allocation of housing. (D)no change in the number of apartments rented.

6)Goods whose marginal utility diminishes rapidly have

(A)elastic demands. (B)upward sloping demand curves. (C)inelastic demands. (D)no demand curves.

Firm	Market share (percenta
Susan's Stitches	40
Tommy's Threads	25
Robert's Wardrobe	10
Katie's Klothes	10
Greg's Garments	10
Amy's Attire	5

7)The table above gives the market share of sales of firms in the retail clothing market. What is the four-firm concentration ratio? (A)70 percent (C)85 percent (D)100 percent (B)65 percent

8)A firm has fixed costs

(A)in the short run but not in the long run. (B)in the short run and in the long run. (C)neither in the long run nor in the short run. (D)in the long run but not in the short run.

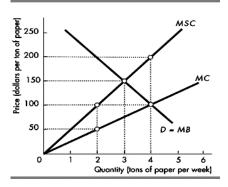
Price (dollars per bottle)	Quantity demanded (bottles per day)
16	0
14	1
12	2
10	3
8	4
6	5
4	6
2	7
0	8

9)The table above gives the demand schedule for water bottled by Wanda's Healthy Waters. If Wanda's is a monopoly and maximizes its profit, what is the range of possible prices at Wanda's will sell water? (A)at only \$8 a bottle (B)any price over \$8 a bottle (C)any price below \$8 a bottle (D)at only \$16 a bottle

10)Game theory proves most useful for analyzing (A)monopoly. (B)perfect competition. (C)monopolistic competition. (D)oligopoly.

11)According to social interest theory, when a monopoly exists politicians will introduce regulations that will

<sup>(</sup>A)decrease prices and keep the level of output constant (B)increase output and decrease prices to their competitive levels (C)increase prices and increase the level of output (D)decrease prices and decrease the level of output



背面尚有試題

age of sales)			

12)The figure above shows the	costs associated with producing paper. When paper is produced, there is some	Price level	Aggregate demand (trillions of 2000 dollars)	Short-1 (trillio		
	ccording to the Coase Theorem, if the transactions costs are low and there are	140	9.0	(unito		
	he output will equal tons of paper if the lake.	_				
(A)3; only the lakeside reside		130	9.5			
(C)3; either the firm or lakesi	de residents own (D)4; the firm owns	120	10.0			
13)The idea that governments n rationally ignorant is called	ake choices that are inefficient in a political system in which voters are	110	10.5			
	B)principle of minimum differentiation.	100	11.0			
	D)None of the above answers is correct.					
		21)The dat	a in the above table indicate th	hat the e		
14)The elasticity of the demand	for labor measures the responsiveness of the	a price	level			
•	ed to the price of the good being produced.	(A) betw	veen 120 and 110. (B)	of 110.		
(B)wage rate to the quantity of						
(C)quantity of labor demande		22)If the la	bor market is in equilibrium a	nd then		
	e quantity of labor demanded.		e will be a shortage of labor at	-		
			e will be a surplus of jobs at th			
15)If a tax was instituted such that every dollar collected in taxes from high income households resulted in a			<ul><li>(C) the equilibrium wage rate will rise.</li><li>(D) there will be a surplus of labor at the origin</li></ul>			
distribution of \$.80 to low income households						
(A)efficiency would increase	but equality of incomes would decrease.					
(B)efficiency and equality of incomes would both increase.			<ul><li>23)The productivity curve is a relationship betwee</li><li>(A) capital per hour of labor and technological</li></ul>			
(C)efficiency and equality of incomes would both decrease.						
(D)equality of incomes would increase but efficiency would decrease.			(B) real GDP per hour of labor and capital per			
			inal GDP per hour of labor an	-		
	) tons of coffee and 100 tons of bananas are produced. At another point along fee and 140 tons of bananas are produced. The opportunity cost of a ton of		GDP per hour of labor and cap			
coffee between these points is			e the economy is in a recession			
(A) $1/2$ of a ton of bananas.	(B)7/5 of a ton of bananas.		GDP will decrease and the pri			
(C) 2 tons of bananas.	(D)5/7 of a ton of bananas.		GDP and the price level will b			
· ·			GDP will increase and the price			
17)Demands differ from wants	n that	(D) real	GDP and the price level will b	both deci		
(A) demands reflect a decisio	n about which wants to satisfy and a plan to buy the good, while wants are			_		
unlimited and involve no specific plan to acquire the good.			25)If the AD curve shifts rightward less than exp			
(B) wants imply a decision about which demands to satisfy, while demands involve no specific plan to acquire the good.			brice level is higher than expect brice level is lower than expect			
	thereas wants are limited by income	(C) the price level is lower than expected and				

(C) demands are unlimited, whereas wants are limited by income.

(D) wants require a plan to acquire a good but demands require no such plan.

#### 18)Potential GDP is

(A) always different from real GDP. (C) another name for real GDP.

(B) achieved when all factors of production are fully employed. (D) the level of GDP not adjusted for price changes.

Year	Nominal GDP (billions of dollars)	Real GDP (billions of 2000 dollars)	GDP deflator
2003		90	120
2004	125		125

19)Use the information in the table above to calculate nominal GDP in 2003. (A) \$75 billion (B)\$10,800 billion (C) \$0.75 billion (D)\$108 billion

### 20)The duration of unemployment is

(A) longer during expansions than during recessions.

(C) long when the unemployment rate is low.

(B) short when the unemployment rate is high. (D) long when the unemployment rate is high.

- (3) 試比較兩種定價行為之兩國社會福利。

Price level	Aggregate demand (trillions of 2000 dollars)	Short-run aggregate supply (trillions of 2000 dollars)	Long-run aggregate supply (trillions of 2000 dollars)
140	9.0	11.5	10.0
130	9.5	11.0	10.0
120	10.0	10.5	10.0
110	10.5	10.0	10.0
100	11.0	9.5	10.0

economy will be in a short-run macroeconomic equilibrium at

equilibrium.

ginal equilibrium wage rate.

ween

- al growth.

- el will increase.
  - crease.
- el will decrease.
- ecrease.

spected,

- (C) the price level is lower than expected and output is larger than potential GDP.
- (D) the price level is higher than expected and output is below potential GDP.

# 貳、計算題: (每題25分,共50分)

- 一、假設娃娃國是一個封閉的島嶼經濟,其經濟可簡單描繪如下:
  - 消費函數: C = 150 + 0.8(Y T), 投資函數: I=150,
  - 政府購買: G=300, 定額淨稅賦: T = 500。
  - (1) 自發性的消費及邊際消費傾向各為多少?
  - (2) 娃娃國的均衡產出為多少?
  - (3) 假設娃娃國的自發性投資由 150 增至 200,其均衡產出變為多少?其乘數為多少?
  - (4) 假設娃娃國達到充分就業時,其產出為 1500。假設娃娃國的自發性投資仍維持在 150,其政 府採購必須增加多少才能達到充分就業的目的?
  - (5) 假設娃娃國的政府採購不變,則其淨稅賦必須降低多少才能達到充分就業?
- 二、一經濟體系內有 A、B 二國,有一獨占廠商在 A 國,生產產品販賣至 A、B 二國, A 國的需求函 數為 $P_A = (1+x)(1-Q_A)$ , B國的需求函數為 $P_B = (1-x)(1-Q_B)$ , 其中0 < x < 0.5、 $P_i$ 和 $Q_i$ 為i國之價 格與數量。假設固定邊際製造成本為0。
  - (1) 假設兩市場是區隔的,試求出此獨占廠商在兩市場內之最適定價及其利潤。
  - (2) 試求出此廠商的最適單一定價及其利潤。

(D)between 130 and 120. (C) of 120.

en the labor supply curve shifts rightward, riginal equilibrium wage rate.

er hour of labor, with technology held constant. tal per hour of labor, with technology held constant. er hour of labor whenever technological growth occurs.

the Fed increases the quantity of money. Then in the short-run

nd output is larger than potential GDP. d output is below potential GDP.